

Group A



Match Team Statistics Match No. 9

Great Britain 38 - 28 India

(16 - 13) (22 - 15)

9.6.2019. 14:00 Attendance: 50 Tbilisi Sport Palace

Referees: Jelena Mitrovic (MNE) / Andjelina Kazanegra (MNE)

Great Britain

Players					Goa	ıls / sh	ots					Atta	ck			Def.		F	ena	Ilties		TP
# Surname and name	S	Tot.	%	9m	6m	Wing	7m	FB	Brk.	LD	As.	E7	E2	TF	St.	C7	Blk	YC	2m	RC B	С	IF
1 INSOU Owen	S										1			3							- 5	50:38
2 MORLEY Harry	S	1/3	33			0/2			1/1		1			2	1	1					- 3	32:58
3 HOWARD Benjamin	S	4/5	80			4/5					1										- 3	36:20
4 THOMAS Ryan		1/3	33	1/1		0/1		0/1			1			1	1						1	19:30
5 PRICE Jordan William		0/2	0		0/1	0/1					1				1						1	14:01
6 WHITE Christopher	S	7/8	88	2/3			2/2		3/3		4			2		1			2		Ę	59:47
8 VENABLES Tobias		3/3	100		1/1			1/1	1/1		3			3			1				- 2	25:39
12 MCCLELLAND Craig																						5:48
13 EDGAR Sebastian	S	14/17	82	6/9				6/6	2/2		3		1	1	1	1					- 5	53:21
14 GREEN Nathanael		3/7	43	1/4	0/1	1/1			1/1					5		1					- 3	32:42
15 TYLER Ollie	S	3/3	100		3/3						2	1	1	2		2	1	1	1			41:07
17 FLETCHER Charles		0/1	0					0/1								1					1	14:11
18 PAULIN Samuel	S	2/3	67		2/3							1		1		3		1	2		- 3	33:58
Team / bench				•		•																
UKUPNO		38/55	69	10/17	6/9	5/10	2/2	7/9	8/8	0/0	17	2	2	20	4	10	2	2	5	0	0	

	Goalkeepers				Sa	aves / s	hots			
#.	Surname and name	Tot.	%	9m	6m	Wing	7m	FB	Brk.	LD
1	INSOU Owen	17/42	40	10/16	1/3	3/7	1/8	0/1	1/6	1/1
12	MCCLELLAND Craig	3/6	50	3/4		0/1	0/1			
	TOTAL	20/48	42	13/20	1/3	3/8	1/9	0/1	1/6	1/1

Coach: Ricardo Vasconcelos

Number of attacks: 79, Efficiency: 48%, Average Duration: 21,0 seconds

Attack by type of defense

	Shots	9m	6m	Wing	TF	E 7	E2
On def. 6-0	29/44	10/17	6/9	5/10	20	2	2
Fastbreak	7/9				0	0	0

Attack with goalkeeper out

		Atta	Reaction				
	Att.	Eff.	Shots	TF	FB	LD	Tot.
GK out pl. minority	1	0%	0/0	1	0/0	0/0	0/0
GK in	78	49%	38/55	19	1/1	0/1	1/2

GK out attack is counted if one part or whole attack was GK out

Attack with player superiority/minority

		Atta	Reaction				
	Att.	Eff.	Shots	TF	FB	LD	Tot.
Superiority +1	5	80%	4/4	1	0/0	0/0	0/0
Normal	62	45%	28/43	16	1/1	0/1	1/2
Minority -1	7	57%	4/4	1	0/0	0/0	0/0

Player superiority counted at the end of attack (in case it changes during attack)

Defense by type

	Total	9m	6m	Wing	Stl.	C 7	2m
Def. 6-0	19/43	7/24	2/4	5/9	4	10	5
Def. 5-1	0/2	0/2	0/0	0/0	0	0	0
Fastbreak	1/1				0	0	0

Defense with opponent goalkeeper out

		Atta	Reaction				
	Att.	Eff.	Shots	TF	FB	LD	Tot.
GK in	79	35%	28/57	22	7/9	0/0	7/9

Defense with player superiority/minority

		Reaction					
	Att.	Eff.	Shots	TF	FB	LD	Tot.
Minority -1	7	57%	4/5	0	0/0	0/0	0/0
Normal	63	30%	19/42	22	7/9	0/0	7/9
Superiority +1	4	50%	2/4	0	0/0	0/0	0/0



Group A



Match Team Statistics Match No. 9

Great Britain 38 - 28 India

(16 - 13) (22 - 15)

9.6.2019. 14:00 Attendance: 50 Tbilisi Sport Palace

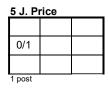
Referees: Jelena Mitrovic (MNE) / Andjelina Kazanegra (MNE)

Shot distribution by player

2 H. Morley						
	0/1	0/1				
		1/1				

3 B. Howard						
		1/1				
	1/1	1/1				
1 post 1/	'1 lob					

4 R. Thomas						
	0/2					
		1/1				

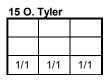


6 C. W	6 C. White						
1/1							
4/4		2/2					
1 block							

8 T. Ve	nables	
		1/1
		1/1
		1/1

13 S. I	Edgar	
		2/2
8/8	0/1	4/4
2 post		

14 N. Green							
	1/1						
		0/1					
1/1	0/1	1/1					
1 miss. 1	block						



etcher	
	0/1
	etcher

18 S. Paulin							
0/1							
	1/1	1/1					

TOTAL		
1/1	1/2	2/3
0/2	1/3	4/6
14/14	2/4	12/12
4 4	: O I	11- 4/4

4 post 1 miss. 2 block 1/1

Saves distribution goalkeepers

1 O. Insou

	1/2	0/2
2/2	6/8	4/5
0/6	1/5	3/11

12 C.	McCle	land
	1/2	
1/1	1/1	
0/1		0/1

TOTAL								
	2/4	0/2						
3/3	7/9	4/5						
0/7	1/5	3/12						

Shots by position

ATTACK DEFENSE 5/7 1/3 2/3 0/0 0/1 6/8 7/11 6/21 | 1/2 0/2 0/3 3/4

			_
7m penalties	2/2	7m penalties	8/10
Fastbreak	7/9	Fastbreak	1/1
Breakthrough	8/8	Breakthrough	5/6
Long dist.	0/0	Long dist.	0/1

Shooting statistics

Position	Goals	Sav.	Miss.	Post	Blk.	Total	%
Back (9m)	10	2	1	2	2	17	59
Line (6m)	6	2	0	1	0	9	67
Wing	5	4	0	1	0	10	50
7m penalties	2	0	0	0	0	2	100
Fastbreak	7	2	0	0	0	9	78
Breakthrough	8	0	0	0	0	8	100
Total	38	10	1	4	2	55	69



Group A



Match Team Statistics Match No. 9

Great Britain 38 - 28 India

(16 - 13) (22 - 15)

9.6.2019. 14:00 Attendance: 50 Tbilisi Sport Palace

Referees: Jelena Mitrovic (MNE) / Andjelina Kazanegra (MNE)

India

Players			Goals / shots							Attack			Def.			Penalties			ТР		
# Surname and name	S	Tot.	%	9m	6m	Wing	7m	FB	Brk.	LD	As.	E7	E2	TF	St.	C7	Blk	YC	2m	RC B	<u>ਹ</u> ਼ਾਾ
1 LUCKY	S	0/1	0							0/1											32:49
2 BHUPENDER		1/2	50			1/2						1		1							3:03
3 SINGH Naveen	S	7/14	50	0/5	1/1		5/6	1/1	0/1		1	4	1	4							58:51
4 HAPPY		5/7	71	2/3		2/3			1/1					3							43:27
5 ANKIT	S	2/2	100			2/2					1					1					60:00
6 ASHWANI												1		1							
7 PATEL Kailash	S	0/1	0			0/1															16:33
8 TRIPATHI Manish Kumar		0/1	0			0/1								1							12:53
9 NAIN Ashok	S	2/6	33	1/5			1/1				2	1	1	3		1	1		1		40:38
10 TINKU	S	1/4	25		1/3		0/1							1		1					60:00
11 SINGH Jasmeet																					2:14
13 SHUBHAM		1/2	50	0/1			1/1				1			1							7:19
15 SINGH Devinder	S	9/17	53	4/12			1/1		4/4			2	1	5			1		1		55:02
16 DINESH														2							27:11
Team / bench				•					•												
UKUPNO		28/57	49	7/26	2/4	5/9	8/10	1/1	5/6	0/1	5	9	3	22	0	3	2	0	2	0	0

	Goalkeepers	Saves / shots								
#.	Surname and name	Tot.	%	9m	6m	Wing	7m	FB	Brk.	ΓD
1	LUCKY	5/27	19	1/9	0/2	2/5	0/1	2/6	0/4	
16	DINESH	5/21	24	1/3	2/6	2/4	0/1	0/3	0/4	
	TOTAL	10/48	21	2/12	2/8	4/9	0/2	2/9	0/8	0/0

Coach: Shivaji Sindhu

Number of attacks: 79, Efficiency: 35%, Average Duration: 24,5 seconds

Attack by type of defense

	Shots	9m	6m	Wing	TF	E 7	E2
On def. 6-0	19/43	7/24	2/4	5/9	22	9	3
On def. 5-1	0/2	0/2	0/0	0/0	0	0	0
Fastbreak	1/1				0	0	0

Attack with goalkeeper out

	Attack				Reaction		
	Att.	Eff.	Shots	TF	FB	LD	Tot.
GK in	79	35%	28/57	22	7/9	0/0	7/9

GK out attack is counted if one part or whole attack was GK out

Attack with player superiority/minority

		Reaction					
	Att.	Eff.	Shots	TF	FB	LD	Tot.
Superiority +1	7	57%	4/5	0	0/0	0/0	0/0
Normal	63	30%	19/42	22	7/9	0/0	7/9
Minority -1	4	50%	2/4	0	0/0	0/0	0/0

Player superiority counted at the end of attack (in case it changes during attack)

Defense by type

	Total	9m	6m	Wing	Stl.	C7	2m
Def. 6-0	29/44	10/17	6/9	5/10	0	3	2
Fastbreak	7/9				0	0	0

Defense with opponent goalkeeper out

		Reaction					
	Att.	Eff.	Shots	TF	FB	LD	Tot.
GK out (7 on 6)	0	0%	0/0	0	0/0	0/0	0/0
GK in	78	49%	38/55	19	1/1	0/1	1/2

Defense with player superiority/minority

	,				,			
		Attack				Reaction		
	Att.	Eff.	Shots	TF	FB	LD	Tot.	
Minority -1	5	80%	4/4	1	0/0	0/0	0/0	
Normal	62	45%	28/43	16	1/1	0/1	1/2	
Superiority +1	7	57%	4/4	1	0/0	0/0	0/0	



Group A



Match Team Statistics Match No. 9

Great Britain 38 - 28 India

(16 - 13) (22 - 15)

9.6.2019. 14:00 Attendance: 50 Tbilisi Sport Palace

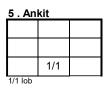
Referees: Jelena Mitrovic (MNE) / Andjelina Kazanegra (MNE)

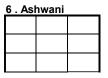
Shot distribution by player

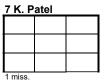
2 . Bhupender					
	1/1				
	0/1				

3 N. Singh					
	0/1	1/1			
0/1	0/1	0/1			
1/1	1/1	4/6			
1 block					

4 . Ha	рру	
	2/3	0/1
1/1		2/2

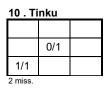


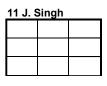





8 M. Tripathi				
		0/1		

9 A. Nain					
0/1		0/1			
	1/1	1/1			
2 miss					







15 D. Singh				
	1/1	1/1		
	0/3	1/1		
4/4	1/2	1/2		
2 miss. 1 block				

TOTAL				
	2/3	2/2		
0/3	2/9	1/5		
7/7	4/5	9/12		
7 miss 2 block 1/1 lob				

Saves distribution goalkeepers

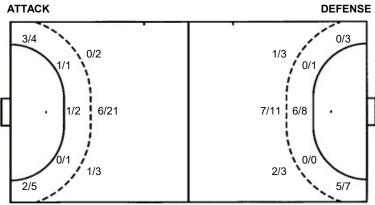
1 . Luc	cky
0/1	0/1

0/1	0/1	1/1
	2/2	2/4
0/10		0/7

16 . Dinesh				
	1/1	0/2		
2/2	0/1	0/2		
0/4	2/4	0/5		

TOTAL				
0/1	1/2	1/3		
2/2	2/3	2/6		
0/14	2/4	0/12		

Shots by position



alties 2/2
ak 7/9
rough 8/8
st. 0/0
e

Shooting statistics

Position	Goals	Sav.	Miss.	Post	Blk.	Total	%
Back (9m)	7	13	4	0	2	26	27
Line (6m)	2	1	1	0	0	4	50
Wing	5	3	1	0	0	9	56
7m penalties	8	1	1	0	0	10	80
Fastbreak	1	0	0	0	0	1	100
Breakthrough	5	1	0	0	0	6	83
Total	28	19	7	0	2	56	50