

Group A



Match Team Statistics

Match No. 1

Dominica 15 - 48 Canada

(8 - 26) (7 - 22)

8.4.2019. 14:00 Attendance: Pabellon de Balonmano

Referees: Cristoph Kramer (USA) / Thorben Lorenz (USA)

Dominica

Players					Goa	als / sh	ots					Atta	ck			Def.		P	ena	Ities	ТР
# Surname and name	S	Tot.	%	9m	6m	Wing	7m	FB	Brk.	LD	As.	E7	E2	TF	St.	C7	Blk	YC	2m	RC B	5 '1
1 DAILEY Shern	S													1							38:28
2 TOUSSAINT Caleb																					21:32
9 BELLOT Cleve		1/2	50	1/2															1		24:17
10 VIDAL Norton	S	2/8	25	1/5		0/1			1/1	0/1	2		1	1		2		1	1		42:14
11 JOHN Errolson	S	0/2	0	0/2										7					1		22:48
12 LEE Kimanie														2							7:43
14 SEBASTIEN Nathan	S	2/5	40	0/2	1/1	0/1			1/1					4	3			1			54:06
15 BELLOT Jayvie		1/7	14	0/3	0/2	1/1			0/1					2	3	1			1		41:24
16 REGY Camille	S	5/8	63	2/4	2/2		1/2					2		6	1						53:05
17 REEFE Keaun		0/2	0	0/1		0/1								1		1					16:15
18 BOLAND Ethan	S	0/4	0	0/2		0/1			0/1		1			4	1						46:50
20 PAUL Lenny		0/1	0	0/1										2							15:26
21 DAISEY Jason																					7:24
22 VIDAL Clevon	S	4/11	36	3/9	1/1				0/1		1			8							28:28
Team / bench														1							
UKUPNO		15/50	30	7/31	4/6	1/5	1/2	0/0	2/5	0/1	4	2	1	39	8	4	0	2	4	0	0

Goalkeepers			Sa	ives / s	hots				
#. Surname and name	Tot.	%	9m	6m	Wing	7m	FB	Brk.	TD
1 DAILEY Shern	6/35	17	2/7	1/5	1/8	0/2	1/10	1/3	
2 TOUSSAINT Caleb	0/19	0			0/5	0/2	0/6	0/6	
TOTAL	6/54	11	2/7	1/5	1/13	0/4	1/16	1/9	0/0

Coach: Felix Wilson

Number of attacks: 83, Efficiency: 18%, Average Duration: 25,6 seconds

Attack by type of defense

, , , ,							
	Shots	9m	6m	Wing	TF	E7	E2
On def. 6-0	13/46	6/30	4/6	1/5	35	2	1
On def. 5-1	1/1	1/1	0/0	0/0	2	0	0
On def. press.	0/0	0/0	0/0	0/0	2	0	0
Fastbreak	0/0				0	0	0

Attack with goalkeeper out

		Atta	Reaction				
	Att.	Eff.	Shots	TF	FB	LD	Tot.
GK in	83	18%	15/50	39	15/16	0/0	15/16

GK out attack is counted if one part or whole attack was GK out

Attack with player superiority/minority

		Atta	Reaction					
	Att.	Eff.	Shots	TF	FB	LD	Tot.	
Superiority +1	2	50%	1/4	0	0/0	0/0	0/0	
Normal	50	12%	6/24	28	4/4	0/0	4/4	
Minority -1	11	36%	4/9	3	4/5	0/0	4/5	
Minority -2	3	0%	0/0	3	2/2	0/0	2/2	

Player superiority counted at the end of attack (in case it changes during attack)

Defense by type

	Total	9m	6m	Wing	Stl.	C7	2m
Def. 6-0	27/41	5/11	3/5	11/14	7	3	4
Def. 5-1	2/2	0/0	1/1	1/1	0	1	0
Def. press.	0/0	0/0	0/0	0/0	1	0	0
Fastbreak	15/16				0	0	0

Defense with opponent goalkeeper out

		Atta	Reaction				
	Att.	Eff.	Shots	TF	FB	LD	Tot.
GK in	82	59%	48/63	21	0/0	0/1	0/1

Defense with player superiority/minority

		Atta	Reaction				
	Att.	Eff.	Shots	TF	FB	LD	Tot.
Minority -2	3	67%	2/2	1	0/0	0/0	0/0
Minority -1	11	91%	10/13	1	0/0	0/0	0/0
Normal	50	42%	21/32	15	0/0	0/0	0/0
Superiority +1	2	50%	1/1	2	0/0	0/1	0/1



Group A



Match Team Statistics

Match No. 1

Dominica 15 - 48 Canada

(8 - 26) (7 - 22)


8.4.2019. 14:00 Attendance: Pabellon de Balonmano

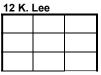
Referees: Cristoph Kramer (USA) / Thorben Lorenz (USA)

Shot distribution by player

9 C. B	ellot			10 N.	۷i
		1/1			
0/1				2/2	
	•		•	2 miss.	1 b





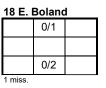


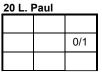
14 N. Sebastien							
		1/1					
0/1	1/3						

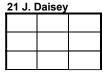
15 J. Bellot								
0/1	0/1							
1/2		0/1						
1 miss. 1 block								

16 C.	Regy	
0/1		1/1
	0/1	2/3
2/2		

17 K. Reefe										
1 post 1	miss									







22 C.	Vidal	
1/1	0/2	0/1
	0/1	1/1
2/4		
1 miss.		



ss. 1 post 7 miss. 2 block

Saves distribution goalkeepers

1 S. D	1 S. Dailey											
2/4		1/5										
0/4		0/2										
2/12	1/1	0/6										

2 C. T	2 C. Toussaint										
0/1		0/1									
0/3		0/1									
0/8		0/5									

TOTA	TOTAL											
2/5		1/6										
0/7		0/3										
2/20	1/1	0/11										

Shots by position

7m penalties	1/2
Fastbreak	0/0
Breakthrough	2/5
Long dist.	0/1

7m penalties 4/4
Fastbreak 15/16
Breakthrough 8/11
Long dist. 0/0

Shooting statistics

Position	Goals	Sav.	Miss.	Post	Blk.	Total	%
Back (9m)	7	16	5	1	2	31	23
Line (6m)	4	2	0	0	0	6	67
Wing	1	3	1	0	0	5	20
7m penalties	1	1	0	0	0	2	50
Fastbreak	0	0	0	0	0	0	0
Breakthrough	2	2	1	0	0	5	40
Total	15	24	7	1	2	49	31



Group A



Match Team Statistics

Match No. 1

Dominica 15 - 48 Canada

(8 - 26) (7 - 22)

8.4.2019. 14:00 Attendance: Pabellon de Balonmano

Referees: Cristoph Kramer (USA) / Thorben Lorenz (USA)

Canada

	Players					Goa	ls / sh	ots					Atta	ck			Def		P	ena	alties		TP
#	Surname and name	S	Tot.	%	9m	6m	Wing	7m	FB	Brk.	LD	As.	E7	E2	TF	St.	C7	Blk	YC	2m	RC E	C	IF
2	JOUBERT Steven		1/1	100		1/1							1	1									27:17
	HASTY Benjamin		5/6	83				2/2	0/1	3/3		3			4	1				1			41:02
5	ROUSSELLE Mathieu	S	7/10	70		1/2	2/2		4/4	0/2			1			1							26:03
7	HUS Anthony Paul		3/4	75	2/3					1/1		6			4	1							38:07
9	DUPERE Dereck	S	8/9	89		1/1	5/6		2/2														34:52
10	FISCHER Kraig	S	1/3	33	0/2					1/1		1	1					1					9:49
11	BELANGER Nathan	S	5/7	71	1/1	0/1	2/3		1/1	1/1		1		1	1	4							42:36
	MICHAUD Zachary											1											42:44
	CHAUVET Gregory	S	6/9	67	1/4			2/2	2/2	1/1		6			3	4		1					40:42
18	PARMITER Noah	S	2/3	67					2/2	0/1				1	1		2						32:43
	TOTH Cristian		4/5	80		1/1	0/1		2/2	1/1		2	1	2	6	2							38:37
27	DUPERE Cedrick		6/6	100	1/1		3/3		2/2			1			1	1							28:42
42	DANULET Justin	S	•									4			1								16:46
	Team / bench																						
	UKUPNO		48/63	76	5/11	4/6	12/15	4/4	15/16	8/11	0/0	25	4	5	21	14	2	2	0	1	0	0	

	Goalkeepers	Saves / shots									
#.	Surname and name	Tot.	%	9m	6m	Wing	7m	FB	Brk.	LD	
12	MICHAUD Zachary	17/27	63	11/14	2/5	1/2	0/1		2/4	1/1	
42	DANULET Justin	8/13	62	5/9	0/1	2/2	1/1				
	TOTAL	25/40	63	16/23	2/6	3/4	1/2	1/0	2/4	1/1	

Coach: Jesper Holmris Hanse

Number of attacks: 82, Efficiency: 59%, Average Duration: 18,0 seconds

Attack by type of defense

	Shots	9m	6m	Wing	TF	E7	E2
On def. 6-0	27/41	5/11	3/5	11/14	21	3	5
On def. 5-1	2/2	0/0	1/1	1/1	0	1	0
Fastbreak	15/16				0	0	0

Attack with goalkeeper out

		Atta	Reaction				
	Att.	Eff.	Shots	TF	FB	LD	Tot.
GK in	82	59%	48/63	21	0/0	0/1	0/1

GK out attack is counted if one part or whole attack was GK out

Attack with player superiority/minority

		Atta	Reaction				
	Att.	Att. Eff. Shots TF		FB	LD	Tot.	
Superiority +2	3	67%	2/2	1	0/0	0/0	0/0
Superiority +1	11	91%	10/13	1	0/0	0/0	0/0
Normal	50	42%	21/32	15	0/0	0/0	0/0
Minority -1	2	50%	1/1	2	0/0	0/1	0/1

Player superiority counted at the end of attack (in case it changes during attack)

Defense by type

	Total	9m	6m	Wing	Stl.	C7	2m
Def. 6-0	13/46	6/30	4/6	1/5	13	2	1
Def. 5-1	1/1	1/1	0/0	0/0	1	0	0
Fastbreak	0/0				0	0	0

Defense with opponent goalkeeper out

	Attack			Attack Reaction			n
	Att.	Eff.	Shots	TF	FB	LD	Tot.
GK in	83	18%	15/50	39	15/16	0/0	15/16

Defense with player superiority/minority

. •	•	•		. •		
	Attack			Reaction		
Att.	Eff.	Shots	TF	FB	LD	Tot.
2	50%	1/4	0	0/0	0/0	0/0
50	12%	6/24	28	4/4	0/0	4/4
11	36%	4/9	3	4/5	0/0	4/5
3	0%	0/0	3	2/2	0/0	2/2
	2 50 11	Att. Eff. 2 50% 50 12% 11 36%	Att. Eff. Shots 2 50% 1/4 50 12% 6/24 11 36% 4/9	Att. Eff. Shots TF 2 50% 1/4 0 50 12% 6/24 28 11 36% 4/9 3	Att. Eff. Shots TF FB 2 50% 1/4 0 0/0 50 12% 6/24 28 4/4 11 36% 4/9 3 4/5	Att. Eff. Shots TF FB LD 2 50% 1/4 0 0/0 0/0 50 12% 6/24 28 4/4 0/0 11 36% 4/9 3 4/5 0/0



Group A



Match Team Statistics

Match No. 1

Dominica 15 - 48 Canada

(8 - 26) (7 - 22)

8.4.2019. 14:00 Attendance: Pabellon de Balonmano


F

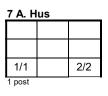
Referees: Cristoph Kramer (USA) / Thorben Lorenz (USA)

Shot distribution by player

2 S. Joubert			
		1/1	

4 B. Hasty				
		1/2		
		1/1		
1/1		2/2		





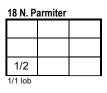
9 D. Dupere				
2/2				
2/2	0/1	4/4		

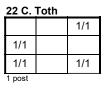
10 K. F	ischer		11
0/1			
1/1			
1 post			1

11 N. Belanger				
1/1		1/1		
1/1		1/1		
1/2				
1 post		-		

12 Z. Michaud				

17 G. Chauvet				
1/2				
1/1				
4/4				
1 post 1 miss.				





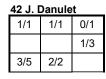
27 C. Dupere				
1/1		1/1		
2/2		1/1		
1/1				

42 J. Danulet				

TOTAL				
3/5		5/6		
7/7		3/3		
18/20	0/1	11/11		
7 post 2 miss. 1/1 lob				

Saves distribution goalkeepers

12 Z. Michaud				
1/2	3/3	1/2		
	2/2	1/3		
3/8	4/5	2/2		

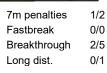


TOTAL					
2/3	4/4	1/3			
	2/2	2/6			
6/13	6/7	2/2			

Shots by position

ATTACK DEFENSE 5/5 0/1 1/3 0/3 0/0 1/3 5/19 4/6 1/1 1/3 7/10 0/2

7m penalties	4/4		
Fastbreak	15/16		
Breakthrough	8/11		
Long dist.	0/0		



Shooting statistics

Position	Goals	Sav.	Miss.	Post	Blk.	Total	%
Back (9m)	5	2	1	3	0	11	45
Line (6m)	4	1	0	1	0	6	67
Wing	12	1	0	2	0	15	80
7m penalties	4	0	0	0	0	4	100
Fastbreak	15	1	0	0	0	16	94
Breakthrough	8	1	1	1	0	11	73
Total	48	6	2	7	0	63	76